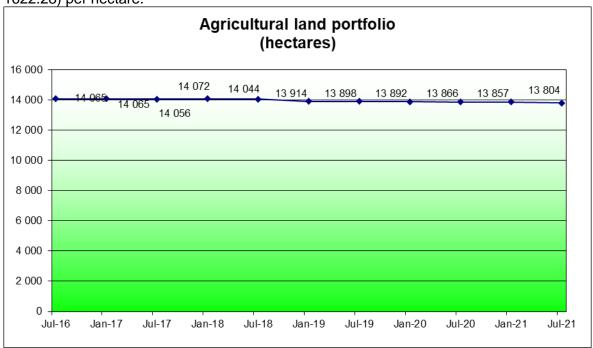


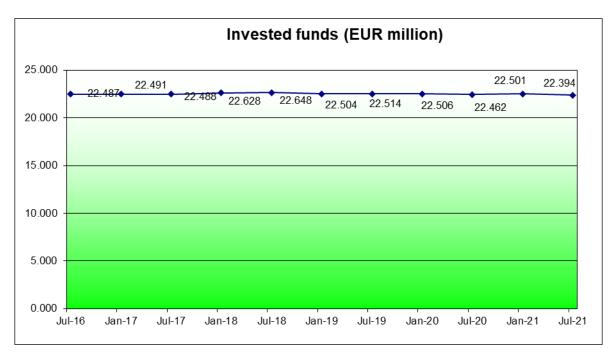
#### INFORMATION BULLETIN

#### **JULY 2021**

#### Investment portfolio

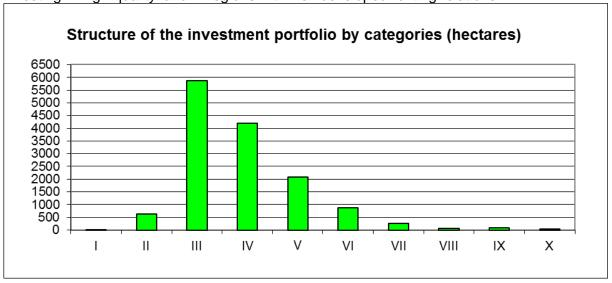
As of **July 31**st, 2021 the investment portfolio of Agro Finance AD includes 13 804 hectares of agricultural land. The funds invested by the Company amount to BGN 43.799million (EUR 22.394 million), at an average acquisition price (all costs included) of BGN 3172.9 (EUR 1622.28) per hectare.





### Investment portfolio structure as of July 31st, 2021

The Company maintains permanent structure of its portfolio and adheres to its policy of investing in high-quality land in regions with well-developed renting relations.



As of **July 31**st, 2021 the portfolio consists of 96.86 % agricultural land, classified in categories from I to VI (10 categories in total, category I is of highest quality), which are Company's investment priority, and 3.14 % in lower categories.

### Agricultural land portfolio structure by categories

Category	Acquired land (hectares)	% of the total land acquired
1-11	633	4.59%
III-V	11 895	86.17%
VI	843	6.10%
VII-X	433	3.14%
Total	13 804	100.00%

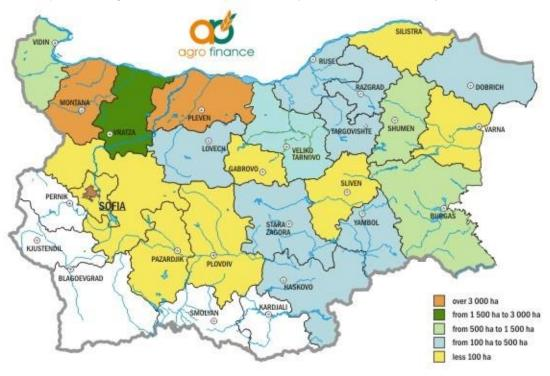
As of **July 31**st, 2021 88.31 % of the agricultural land acquired is in three of the six regions of the country - Northwestern, North Central and Northeastern regions. The land of these regions is of high quality and has a strong potential for further development of agricultural activities.

#### Agricultural land portfolio structure by regions

Region	Acquired land (hectares)	% of the total land acquired
Northwestern region	5694	41.25
North Central region	4578	33.16
Northeastern region	1919	13.90
Southern region	1613	11.69
Total	13 804	100.00

The agricultural land is mostly concentrated in Montana, Pleven and Vratsa districts where Agro Finance AD owns in total 8 511 hectares (61 % of the Company's investment portfolio).





# **Rents Information**

As of **July 31<sup>st</sup>**, 2021, nearly 13.3 thousand hectares are rented for 2020/2021 agricultural season (96 % of the acquired land). The average contracted rental payment for 2020/2021 agricultural season is EUR 267 per hectare.

# Structure by agricultural seasons

Agricultural season	Land rented (hectares) *	% of the total land acquired	Average contracted rental payment per hectare /EUR/ *	% collected payments
2008/2009	8 600	69 %	92	98 %
2009/2010	11 500	88 %	104	98 %
2010/2011	12 200	93 %	117	99 %
2011/2012	13 600	96 %	138	98 %
2012/2013	13 900	99 %	167	93 %
2013/2014	13 600	96 %	199	99 %
2014/2015	13 800	98 %	247	~100%
2015/2016	13 500	96%	247	~100%
2016/2017	13 600	96%	248	~100%
2017/2018	13 300	96%	250	97%
2018/2019	13 300	96%	256	96%
2019/2020	13 100	94%	273	96%
2020/2021	13 300	96%	267	86%

<sup>\*</sup> As of the end of the corresponding agricultural season

# Stock Exchange information about Agro Finance AD for July, 2021

Agro Finance (AGF)	Share price BGN*	
Beginning of month (open)	3.700	
End of month (close)	3.551	
Change %	- 5.11%	
Turnover (number of shares)	850	
Average price	3.700	
Market capitalization (million BGN)	113 123	
Market capitalization (million EUR)	57 839	
Net asset value per share (30.06.2021)	BGN 2.00 (EUR 1.02)	

EUR 1 = BGN 1.95583

Plovdiv August 13<sup>th</sup>, 2021 Desislava Stoyanova Director of Investor Relations

<sup>\*</sup> The market capitalization is calculated on the basis of last close price